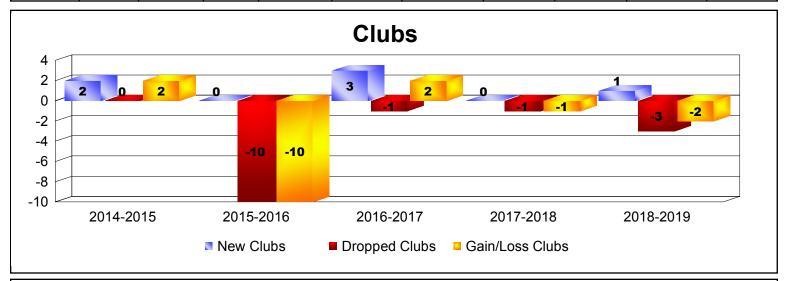
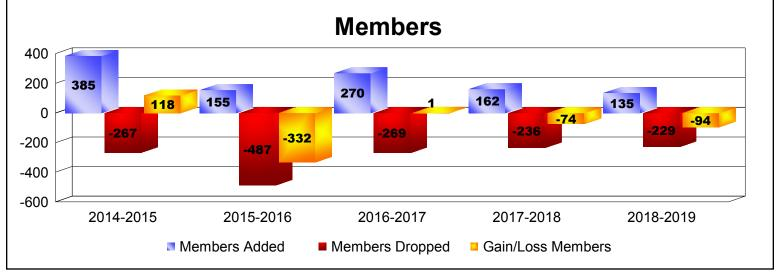
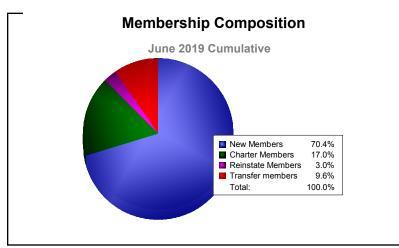
District LC 3

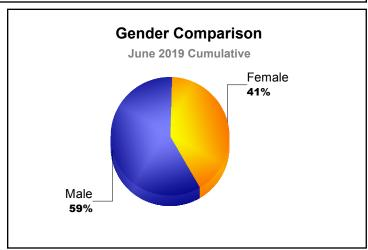
As of June 2019 Cumulative

Year	New Clubs	Dropped Clubs	Gain/ Loss Clubs	New Members	Charter Members	Reinstate Members	Transfer Members	Total Member Added	Total Members Dropped	Gain/ Loss Members
2014-2015	2	0	2	278	54	45	8	385	-267	118
2015-2016	0	-10	-10	140	4	6	5	155	-487	-332
2016-2017	3	-1	2	169	70	25	6	270	-269	1
2017-2018	0	-1	-1	150	2	7	3	162	-236	-74
2018-2019	1	-3	-2	95	23	4	13	135	-229	-94
Average	1	-3	-2	166	31	17	7	221	-298	-76









MBR0065 Page 1 of 1 10/3/2019 3:07:41PM